BUS TRANSFORMATION PROJECT

Strategy and Recommendations

September 2019





Table of Contents

Section	Description	Page
Introduction	The need for transformation	2
	Project vision and goals	7
	Recommendations overview	9
	Principles to keep in mind	12
Recommendation #1	Frequent and Convenient Bus Service	14
	Recommendation #1 summary	17
	1A. Regional standards	18
	1B. Performance data	20
	1C. Restructured bus network	21
	1D. Metrobus service definitions	23
	1E. Flexible, on-demand services	24
Recommendation #2	Bus Priority on Roadways	26
	Recommendation #2 summary	29
	2A. Commitment to prioritize bus	30
	2B. Enforcement policies	31

_

Description	Page
2C. Capital program for bus priority	32
2D. Regional congestion mitigation	33
Customer Experience	34
Recommendation #3 summary	38
3A. Rider information	40
3B. Fare payment	41
3C. Safety and comfort	43
3D. Innovation and bus improvement	44
Task Force to Implement the Strategy	45
Recommendation #4 summary	48
4A. Task Force composition	51
4B. Progress reporting	52
4C. Rider involvement	55
Implementing the recommendations	56
Project participants	 61
	2C. Capital program for bus priority 2D. Regional congestion mitigation Customer Experience Recommendation #3 summary 3A. Rider information 3B. Fare payment 3C. Safety and comfort 3D. Innovation and bus improvement Task Force to Implement the Strategy Recommendation #4 summary 4A. Task Force composition 4B. Progress reporting 4C. Rider involvement Implementing the recommendations

INTRODUCTION

Congestion, affordability, and mobility are major problems in the DC region that will only continue to grow

It is past time for this region to transform its bus system.

A transformed bus system will meet these challenges and provide real results for the region:

- Reduced congestion and emissions
- Increased transit ridership
- Better and faster transportation
- Affordable transportation for more people
- More efficient use of resources
- Better travel experience for riders

The region cannot afford to maintain the status quo.



To solve these problems, the region must transform its approach to bus... priority technology ease of use coordination organization affordability service provision

What can we do?

Rapid, effective surface transportation is critical to our region's prosperity.

Buses have a vital role to play because they make efficient use of roadways by transporting large numbers of riders safely, conveniently, and affordably, and they provide service in areas not accessible by Metrorail.

In the DC region, rail transit emerged as a highly-effective tool to address congestion and improve mobility, but its effectiveness has limits.

• Metrorail's high-speed, high-capacity network only reaches about a quarter of the region's land area, and any rail system expansion is many billions of dollars and decades away.

Meanwhile, the world of transportation is innovating rapidly, and our bus system has not kept pace.

- Many technology-driven mobility options threaten to make congestion worse, not better, as they attract more customers and add more low-occupancy vehicles to already gridlocked streets.
- With declining ridership, bus operators are feeling the pinch: buses that are stuck in traffic are less able to attract riders, combat roadway congestion, provide time-competitive access to jobs, and help remedy the region's economic divide.

Other regions nationally and globally have transformed their bus systems to address similar challenges, decreasing congestion, improving reliability, and operating efficiently with frequent and fast service. **It is past time for us to do the same.**

There is a better way to get there.



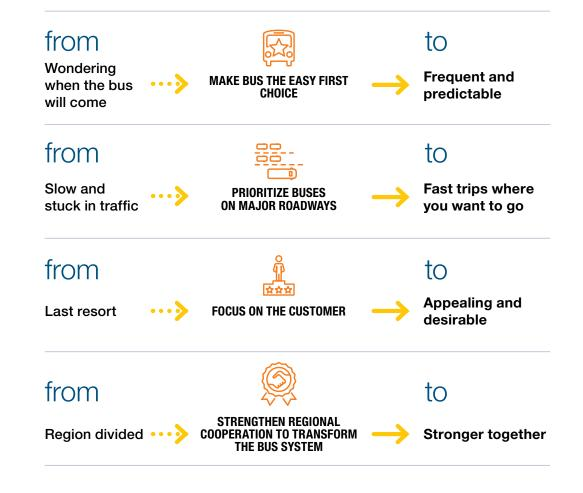


This Strategy lays out the desired direction and **specific recommendations for the region's bus system.** The detailed implementation plan will come at the end of 2019.

Acting on this Strategy will transform our region's bus system by...

- Focusing on what customers want fast, frequent, reliable, affordable, bus service that is easy to use
- Maximizing the benefits of buses by providing the right type of service in the right places at the right times
- Prioritizing buses on major roads, making buses more cost effective and delivering fast, reliable, and frequent service
- Creating a bus system that feels unified to the customer while empowering multiple bus providers to address unique challenges
- Supporting immediate and sustained action by government entities to implement the changes that will make buses the mode of choice on the region's roads

...resulting in real changes for users of the system:



Project Vision:

Bus will be the mode of choice on the region's roads by 2030, serving as the backbone of a strong and inclusive regional mobility system.



Goals for bus in the region as voiced by stakeholders

Regional connectivity	 Provide reliable on-street transit options that efficiently connect people to places and improve mobility
Rider experience	 Ensure a convenient, easy-to-use, user-centered mobility option
Financial stewardship	 Maintain a transit mode that is financially sustainable in the long term
Sustainable economic health & access to opportunity	 Encourage vibrant, economically-thriving and sustainable communities
Equity	 Create a bus system that is affordable and equitable

Recommendations

The strategy to achieve the vision and goals is built around four recommendations

1	Frequent and Convenient Bus Service	Provide frequent and convenient bus service that connects communities and promotes housing affordability, regional equity, and economic growth.
2	Bus Priority on Roadways	Give buses priority on roadways to move people quickly and reliably.
3	Customer Experience	Create an excellent customer experience to retain and increase ridership.
4	Task Force to Implement the Strategy	Empower a publicly appointed Task Force to transform bus and lead the implementation of a truly integrated regional system.

Recommendations Meet Goals

Each recommendation responds to the project vision and goals

	Strategy Recommendations		Regional Bus Goals Addressed				
					Financial Stewardship	Sustainable Economic Health & Access to Opportunity	Equity
×.	1	Frequent and Convenient Bus Service	✓	~	~	✓	~
	2	Bus Priority on Roadways	✓	✓	✓	✓	~
	3	Customer Experience	✓	✓	✓	✓	~
	4	Task Force to Implement the Strategy	•	✓	✓	✓	✓

www.BusTransformationProject.com

How we will measure progress

Measure performance to demonstrate public benefit

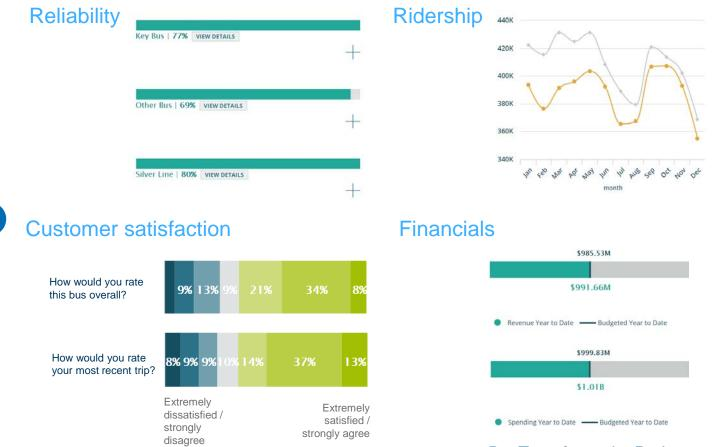
Each recommendation has costs and benefits. The Strategy provides a framework for evaluating the "return on investment" of each initiative.

Good financial stewardship requires that the region measure progress in terms of costs and bus service effectiveness, but the positive impacts of a transformed bus system go far beyond these financials.

The goals of "Financial stewardship" and "Sustainable economic health and access to opportunity" encompass a variety of measures, for example:

- Operating costs
- Capital costs
- Ridership
- Fare revenue
- Access to jobs and employees
- Housing affordability
- Energy use

Example metrics



www.BusTransformationProject.com

Principles to keep in mind

For this Strategy, "bus" is defined as:

- Any vehicle that uses roads efficiently by carrying a large number of riders safely, conveniently and affordably.
- A range of operations, including: large buses on fixed routes; shuttle buses operating on-demand; vehicles with drivers; autonomous vehicles; publicly-owned and operated; and private commercial operations.
- While commuter buses are not explicitly covered by this project, many of the recommendations of the Strategy could be applied to better integrate commuter bus riders and the systems that carry them into the local bus system.
- Paratransit service is not impacted by the recommendations of Strategy, though many of the recommendations of the Strategy could make the local bus system more attractive to paratransit customers, providing them with greater mobility options.

Recommendations to meet the region's needs

 This Strategy lays out several recommendations as the framework for transforming the bus system for the region as a whole. However, there may be exceptions to these recommendations based on truly localized needs. Nothing in this Strategy should be seen as precluding those possibilities.









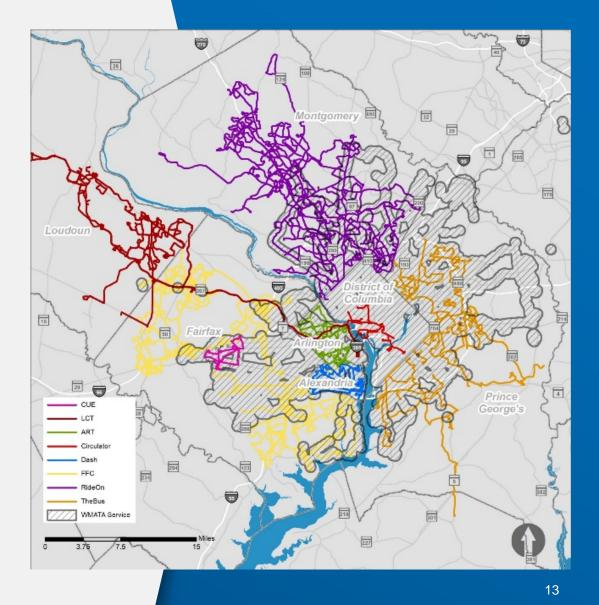
www.BusTransformationProject.com

Principles to keep in mind

The Bus Transformation Study is focused on local bus service in the Washington Metropolitan Area Transit Zone.

This includes nine bus service providers:

- ART
- CUE
- DASH
- DC Circulator
- Fairfax County Connector
- Loudoun County Transit
- Ride On
- The Bus
- WMATA



www.BusTransformationProject.com

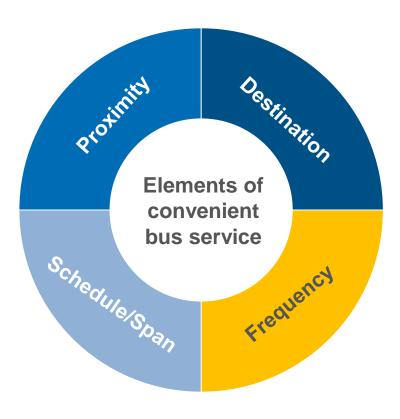


Recommendation 1

Provide frequent and convenient bus service that connects communities and promotes housing affordability, regional equity, and economic growth.

Critical issues with the bus system today

Bus service reaches the vast majority of residents; however, destination, frequency and schedule/span limit the usefulness of the system.



Proximity: 81% of Washington area population (94% of transit-dependent population) has a bus stop within ¼ mile.

• But, service may not be available at all times or convenient

Destination: In the project survey, the third most common reason for not riding bus is "Buses don't go where I need to go."

- Service is not available or not always available to the destination
- Understanding service is difficult given multiple operators and apps
- Service decisions not based on activity or transit need

Frequency: Only 48% of the population in the region has access to high-frequency service – 15-minutes or less – during peak periods.

• Service is infrequent or unavailable outside of the peak periods

Schedule/Span: Traditional fixed-route bus service is not the best use of limited resources at all times of the day.

- Many areas have infrequent or no service outside of 7am-7pm weekdays
- Weekend service span is significantly reduced.

Balancing coverage and frequency means tradeoffs on where, when and how much service is offered

Public Comments: Frequent and convenient bus service

There is broad public support for:

- Frequent and direct service with fewer stops
- Coordinated schedules across agencies
- A single app to plan, use, and pay for all services
- More off-peak and late night bus service
- A bus network redesign to align the routes with where people want to go and make the system easier to use
- *Testing* flexible service types if they are financially sustainable and accessible to everyone

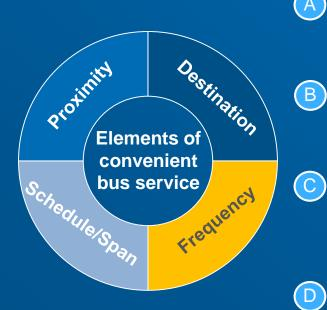
"Frequent needs to be reliably frequent. The bus needs to arrive when it's supposed to arrive. The failure to do so is probably the most frustrating thing about riding the bus, and the thing that keeps some people from doing it at all."

> "Many people have to depend on at least one bus to get someplace. Bus transferring is horrible--even with apps, schedules often are wrong, and people are forced to wait in areas where there is either no shelter or a low expectation of safety."

"You should specifically look at how to realign the entire system with major corridors using the new dedicated lanes the region is planning."



Provide frequent and convenient bus service that connects communities and promotes housing affordability, regional equity, and economic growth.



* Through a Mass Transit Plan as required by the WMATA Compact

(E)

Establish regional standards across bus systems to provide consistent bus service, tailored by location and time of day.

Collect and share standardized bus operations and performance data across agencies to improve transparency and better plan bus service.

Collaboratively restructure the region's bus network to create the most efficient and customerfocused bus system.*

 Cooperatively assess Metrobus' current service
 definitions and funding allocation formula using the WMATA Board's Authority

Leverage existing efforts by transit providers to operate flexible on-demand services to supplement the fixed route network where and when warranted



These recommendations will result in:

- Increased **responsiveness** to customer demand for service
- Increased access to transit
 (frequency, schedule, span)
- Convenient service that is direct and coordinated among providers
- Increased bus ridership
- More efficient use of resources

Recommendation 1A:

Establish regional standards across bus systems to provide consistent bus service, tailored by location and time of day.

Regional service standards applied consistently across the region will improve service in an equitable manner

Data Driven

Guidelines should be developed based on readily available reproduceable data such as census data, land use characteristics, existing service design guidelines, and service metrics.



Guidelines should be arrived at through regional consensus and be flexible enough that all bus service providers can apply them across our diverse region.

Existing agency guidelines should be used as a starting point.

Mechanisms should be developed to ensure guidelines are followed.

User Focused

Guidelines should be developed to ensure the best possible service for bus riders, to meet their needs in the most convenient, frequent, fast, and reliable manner that is financially sustainable and ensures equitable access.





Land use drives travel patterns and thus the need for transit to serve those trips. Guidelines should therefore be closely tied to land use, with transit service (type and amount) being matched to the type, mix, and density of land use.

"Guidelines are important for customers. The language should be simple and easy to understand." – public comment

Supporting Information: Consistent service guidelines for the region will improve service design and delivery in an equitable manner

	Component	What it affects	Type of guidelines and targets	Key outcomes
7"2	Service design	Which routes go where	 Coverage based on mix and type of land use Residential type and density Destination types and density (office, retail, recreation, entertainment, education, etc.) Connections with major activity generators and employment centers 	Network matching routes to today's demand for bus services
	Service availability	How much bus capacity per route	 Vehicle Load Factor Frequency Span Bus Stop Spacing Route Directness Percent of Population Covered 	Service levels meeting demand at the right time in the right place
	Service dependability	Reliability of scheduled service	 Percentage of Missed Trips Schedule Adherence/On-time Performance Vehicle Breakdowns 	High levels of confidence in reliability of bus schedule
	Financial sustainability	Cost of operating the service	 Farebox Recovery Ratio Cost per Passenger/Trip Subsidy per Passenger/Trip Revenue per Passenger/Trip Passengers per Hour/Mile/Trip Unique Segment Ridership/Productivity per Branch 	Efficient and cost-effective operations that maximize impact of taxpayer subsidies while ensuring equitable access especially in disadvantaged communities

Recommendation 1B:

Collect and **share standardized bus operations and performance data** across agencies to improve transparency and better plan bus service.



Data Standards

Data standards outline what data should be collected by each bus system at a minimum

Specify consistent data formats so that regional data can be easy compiled and analyzed Data Sharing Agreement

Develop regional agreement to share specific types of data across bus systems to limit effects of jurisdictional boundaries on regional understanding of bus usage and needs



Consolidated Data Analysis

Dedicated staff with data analytics expertise will provide the best opportunity to understand large quantities of data produced at a regional level

Data analysis specialists can focus on both regional issues and specific local needs



Better Understanding of Market and Customers

Bus systems will be better positioned to:

- Provide the services that customers want
- Improve operating
 efficiencies
- Understand and address issues
- Perform more proactive planning

Recommendation 1C: Collaboratively restructure the region's bus network to create the most efficient and customer-focused bus system.*

Regional Mass Transit Plan

As recommended by the 2017 LaHood report, a regional bus network refresh based on updated guidelines would include planning and implementing significant bus route changes (bus network redesign), informed by an evaluation of the network structure as a whole rather than as a collection of routes.

The goals of the refresh are to improve the quality and utility of transit service by better meeting current and future travel patterns and the needs of current and potential riders.

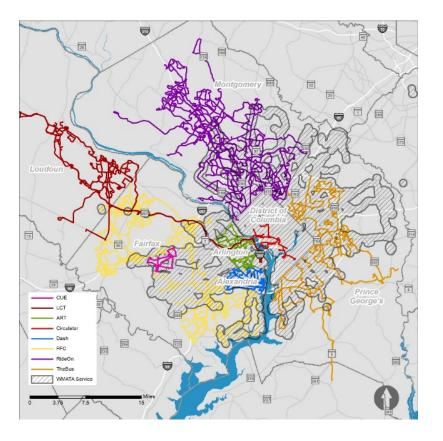
* Through a Mass Transit Plan as defined in the WMATA Compact

Objectives

The primary objectives include:

- Simplifying the system for ease of use
- Improving rider satisfaction
- Increasing ridership (or counteracting ridership losses)
- Improving on-time performance and reliability
- Increasing operational efficiency and effectiveness

"...the bus system is still largely similar to what it was in the 1970s and needs to be updated to serve the needs of today's passengers" – public comment



Source: TCRP Synthesis 140, Comprehensive Bus Network Redesigns, In Press, MWCOG/NCRTPB Travel Forecasting Model, Round 9.0.

Supporting information: Bus network redesigns have additional benefits that go beyond those realized by the customers

Data, Efficiency, and Costs

Most agencies that have undertaken a redesign used on-board surveys, census data, and automated vehicle location (AVL) and automated passenger counter (APC) data, along with extensive input from the public.

The plethora of good data on bus performance existing today provides a way to tighten up service, focus on performance, and manage operating costs.

Many redesigns are developed with a cost-neutral operating plan, with limited resources being redeployed to other parts of the network, resulting in the more efficient use of resources.



Opportunities

Network redesigns are seen as an opportunity to introduce new service philosophies, performance standards, and/or design standards.

They also are an opportunity to redefine and better enforce service standards and design guidelines across the entire network.

Agencies often experience improved communications as stakeholders come together to plan and implement a widereaching program.

Many agencies use redesigns as an opportunity to make supporting policy changes that such as changes to operations practice, fare policy, rebranding, and the organizational structure.



Technology and Performance



A holistic evaluation of regional bus service is an opening to pilot new vehicle types and technologies. Agencies can more easily deploy new service models and coordinate improved integration with new mobility options.

Measurement and quantification of anticipated and actual improvements from bus network redesigns can be a key tool in obtaining buy-in for the plan and making decisions between different network scenarios.

Some commonly considered metrics are service area and coverage, impact on cost, equity implications, ridership, travel time, and transit accessibility.

Recommendation 1D: Cooperatively assess Metrobus' current service definitions and funding allocation formula using the WMATA Board's Authority.

This will help position the regional bus system to meet regional needs and deliver regional benefits.

Process outline

Jurisdiction representatives, at the invitation of WMATA Board, convene on an expedited timeline to deliver recommendations.

Group proposes criteria for Metrobus service and updates the costs that jurisdictions pay for Metrobus and WMATA-provided local service.

Group makes recommendations to WMATA Board for discussion and approval.

Clarify Metrobus regional bus network

Define a route network that supports regional mobility as a "rubber-tirerail" network similar to Metrorail, that the region agrees to fund jointly.

Establish more unified and consistent Metrobus service across the region that ensures a resilient transit system.

Provide access to jobs and support regional quality of life.

Criteria for Metrobus service

The Bus Transformation Project has initially conceived criteria as:

- Interjurisdictional: connect activity centers across jurisdiction boundaries
- Critical connections: connect rail stations and transit centers
- **High-volume corridors:** meet demand where high-density, all-day, all-week service is needed
- **Direct:** give users efficient connections

Recommendation 1E:

Leverage existing efforts by transit providers to **operate flexible on-demand services** to supplement the fixed route network where and when warranted.

Flexible service could lead to the following benefits

- Improved access to transit service
- Reduced wait times
- Reduced travel times
- More direct service
- More **convenient** service
- Free up resources

"It's frustrating that I have to leave early from events in DC because I'm trying to catch a bus (after taking the train) that stops servicing at 10:30." – public comment

Locations for flexible, on-demand service

Identify areas where:

- The estimated demand falls below a reasonable threshold for local bus
- The roadway conditions (network, circuity, etc.) suggest the use of flexible service

Local jurisdictions develop:

- Service guidelines based on the local needs, context, and the service type to be deployed
- Guidelines for on-demand services that are informed by the input of riders, the disabled community, and labor unions

"Flexible, on-demand transit services should be prioritized in places where people have low incomes or otherwise do not drive." – public comment

Supporting information: Delivery models range from in-house to fully outsourced

Potential delivery models





Recommendation 2

Give buses priority on roadways to move people quickly and reliably.

Critical issues with the bus system today

Buses move more people than cars, but are stuck in the same traffic

• This results in worse performance for riders and providers

Buses lack priority on roadways

- This leads to slower, less reliable and more costly service
- Without signal priority or bus lanes, adding more buses on busy corridors will not improve service

Transit operators do not control roadways or enforcement of regulations

- Transit operators cannot implement signal priority or bus lanes
- Local roadway agencies are responsible for adding bus priority, infrastructure, and enforcement

Priority treatments are difficult to coordinate across jurisdictional boundaries

- Bus corridors that need priority treatments cross jurisdictional boundaries
- Only coordinated corridor-wide priority treatments can yield the greatest benefits



Public Comments: Prioritizing bus on roadways

There is broad public support for:

- Prioritizing bus on roadways
- Implementing bus lanes and signal priority
- Enforcing bus lanes with automation and fines
- Congestion pricing and curb management
- Taking a regional approach to implement priority treatments – such as congestion pricing, common standards for bus lanes and priority, and enforcement

"Buses must be given priority on more corridors across the region. It is essential to moving more people, more quickly, and more equitably."

> "Please emphasize the importance of enforcement - particularly automated. There aren't enough police available to patrol and deter violations - it needs to be automated."

Recommendation

"All bus routes should have dedicated bus lanes and priority at intersections. They move far more people more efficiently and with less pollution than cars and therefore should have priority."

Give buses priority on roadways to move people quickly and reliably.



Obtain commitments from state and local agencies (including roadway owners) to **adopt consistent guidelines**, bolster jurisdictional capital spending, and expedite coordinated implementation of bus priority.



Implement enforcement policies that **establish bus priority** and result in reliable and fast service.



Establish a capital program at WMATA that **supports accelerated implementation of bus priority projects** including BRT.



Support regional congestion mitigation efforts that bolster bus priority and **move more people more efficiently**.



These recommendations will result in:

- Reduced journey time for bus riders
- Increased on-time performance
- Increased ridership
- Increased frequency and decreased bus operating costs
- Improved corridor traffic conditions for all vehicles
- Improved regional productivity and competitiveness

Recommendation 2A

Obtain commitments from state and local agencies (including roadway owners) to **adopt consistent guidelines**, bolster jurisdictional capital spending, and expedite coordinated implementation of bus priority.



Obtain formal **agreement** across region to commit to area-appropriate bus priority treatments

Bus operators and state/local roadway owners agree to pursue bus priority treatments across the region

Agreement includes intention to establish regional bus priority guidelines, implement projects and advance enforcement measures.



Establish regional guidelines for the type of bus priority <u>treatments</u> to implement



Queue Jumps: Lane segment that allows a bus to pass vehicles stopped at intersections

Off-Board Fare Payment: Decreases dwell time at stops



Dedicated Bus Lanes/ Guideways: Allows faster operation for buses



All-Door Boarding: Decreases dwell time at bus stops

Parking Limitations: Restricting times and locations to improve traffic flow





Establish regional guidelines for selecting <u>corridors</u> to receive priority treatment



Service Frequency: Prioritization on high-frequency corridors



Ridership: Prioritization on high-volume corridors



Stop Spacing: Corridors with priority treatments should have longer distance between stops



Land Use Characteristics:

Prioritization for corridors with high density, transit friendly land-use

Recommendation 2B: Implement enforcement policies that **establish bus priority** and result in reliable and fast service.



Bus priority treatment guidelines should incorporate enforcement strategies and agencies from the outset

Stakeholder Coordination is critical – Individuals responsible for planning, design, construction, enforcement, and maintenance need to be at the table from the beginning to establish effective and coordinated procedures.

- Achieve agreement for Enforcement Mechanisms Police enforcement and automated camera enforcement are the two most common tools used to capture bus lane violations.
- Enact Legislation Empower localities with authorization to issue fines with use of manual ticketing or automated camera enforcement.
- Promote Education Campaigns focused information to all road users for understanding and correct use of priority treatments.





Recommendation 2C: Establish a capital program at WMATA that supports accelerated implementation of bus priority projects, including BRT.

Shared Benefits

All jurisdictions and riders share the benefits of priority treatments that improve regional and local access, mobility, and economic competitiveness

Benefits for users and jurisdictions

- Faster speeds fewer buses required to provide better service means decreased regional costs for additional buses and facilities
- **Greater reliability** improves customer satisfaction and travel time competitiveness
- **Traffic circulation** improved flow for buses and cars due to systems and infrastructure treatments
- Revenue stream mitigates enforcement and maintenance costs
- **Coordination of projects** savings for planning and implementation of related or complementary regional bus, local bus, local roadway or land use projects

Capital Cost-Sharing Program

WMATA creates a capital cost sharing program to help offset upfront costs for jurisdictions to implement priority treatments

- A competitive grant program funds on-street bus priority measures that will have the greatest regional impact and benefits
- Jurisdictions identify and pursue funding for bus priority enhancements based on guidelines

Recommendation 2D: Support regional congestion mitigation efforts that bolster bus priority and **move more people more efficiently**.

Methods to reduce low-occupancy vehicle usage:

Parking restrictions: For motorists, either charge or increase parking fees, or reduce the number of parking spaces available

"No stopping" zone fines: Charges to motorists for stopping in specified "no stopping" zones

Pricing mechanisms such as:

- *Dynamic tolling*: Variable toll amounts charged based on roadway congestion
- Cordon zone pricing: Fees charged to vehicles traveling within specific area
- Vehicle miles traveled fee: Charge for motorists based on road usage measured in mileage; fee can be flat or variable
- Curb access fees: Charge to motorists/deliveries for use of curbside space

How bus agencies can support these efforts:

Policy: Bus agencies can work with entities leading congestion reduction efforts to encourage policies that disincentivize usage of low-occupancy vehicles

Planning: Bus agencies can support the planning process to ensure that these initiatives are aligned with and enabled by upcoming bus system improvements

Adjust service: Bus agencies can increase service hours and frequency to accommodate increase in riders resulting from reduced personal vehicle usage



Recommendation 3

Create an excellent customer experience to retain and increase ridership.

Travelers have changing expectations and more options...



...and current bus service is not keeping pace.

Critical issues with the bus system today

Better bus service means doing the basics – providing fast, frequent, reliable and affordable service. This could prove truly transformational.

- It can be less pleasant to ride the bus compared with other mobility options
- Real-time information is unreliable
- Multiple bus providers make the regional system hard to understand and use
- Transit is too expensive for many bus riders
- People don't always feel safe waiting for or riding the bus
- The bus system doesn't seem to be keeping up with technology innovations



Public Comments: Excellent customer experience

There is broad public support for:

- Free transfers from bus to Metrorail
- Bus stop improvements
- Real-time arrival information
- Simpler pass products
- Reduced-fare products
- Mobile app
- Simplified maps & route names

"Making one bus pass that can be used for all bus in the metropolitan area makes people to ride bus more."

"Free transfers and unified payment would do wonders."

"Simplifying passes and make it easier to understand. Currently very confusing to what can be used when and where."

"An app with bus location would be amazing."

"Make it obvious where users can transfer to other buses, not just to metro stations."

Create an excellent customer experience to retain and increase ridership.

Equip riders with high-quality, accurate, and easily accessible information to plan a trip.

A1: Ensure that accurate, real-time service information for all providers is available in one place

A2: Make bus service easy to understand with legible maps and customer-friendly route names across providers

A3: Expand marketing efforts to enhance visibility of bus options and benefits

Make paying bus fares easier.

(A)

(B)

- B1: Provide free transfers between bus and rail
- B2: Provide reduced fare options for low-income riders
- B3: Create a mobile solution to plan and pay for trips in one place

B4: Develop new regional passes that work across all providers, and make bus fares clear and understandable

B5: Incentivize more employers to offer transit benefits



These recommendations will result in:

- Increased customer satisfaction
- More affordable transportation for residents that need it most
- Increased transit ridership
- Less congestion on our region's roads
- Reduced safety incident rates at bus stops and on buses
- Reduced environmental impact of transportation



(D)

Create an excellent customer experience to retain and increase ridership.

Make it safer and more pleasant to ride the bus.

C1: Make bus stops and shelters safe, comfortable, accessible, and technology-enabled

C2: Advance technology and programs that improve the safety of everyone on board by partnering with riders, bus operators, and unions

C3: Empower front-line staff to provide exceptional customer service

C4: Ensure that all buses meet the highest standards of comfort and cleanliness

Pursue innovation and bus improvement.

D1: Advance new vehicle technologies to improve bus' environmental footprint and efficiency

D2: Establish a Regional Mobility Innovation Lab to systematically share knowledge and accelerate improvements such as service provision, customer experience, and bus operator and passenger safety.



These recommendations will result in:

- Increased customer satisfaction
- More affordable transportation for residents that need it most
- Increased transit ridership
- Less congestion on our region's roads
- Reduced **safety incident rates** at bus stops and on buses
- Reduced environmental impact of transportation

Recommendation 3A: Equip riders with high-quality, accurate, and **easily accessible information** to plan a trip.



Data: Accurate and Accessible

A1: Ensure that accurate, real-time service information for all providers is available in one place

- Set data standards that outline what data should be collected by each bus system at a minimum
- Develop regional agreement to share real-time data to improve reliability of apps and real time information, such as a single GTFS-based API for region



Easy to Understand

A2: Make bus service easy to understand with legible maps and customer-friendly route names across providers

- Naming conventions with a customer focus instead of a transit planner perspective have been deployed in many transit systems
- Simplification of maps gives people the information they need, when they need it



Improve Awareness and Appeal

A3: Expand marketing efforts to enhance visibility of bus options and benefits

- Advise benefits of the bus, including affordability and fare options such as the weekly bus pass
- Distribute content to customers in a variety of ways
- Use Data-driven marketing strategies and tailor messaging for different market segments
- Raise awareness of comfortable, modern, and safe bus fleets and bus stops to promote a great experience

Recommendation 3B: Make paying bus fares easier.



Almost half of Metrobus customers are Low-Income

Free Transfers

B1: Provide free transfers between bus and rail

- One of the highest priorities of public survey respondents
- This region has the highest bus-rail transfer fee of all peer agencies nationally
- Introduction of a similar program in New York resulted in 2% increase in ridership and improved mobility for lowincome riders

Reduced Fares

B2: Provide reduced fare options for low-income riders

- High priority among low-income public survey respondents
- Expands mobility and flexibility for the people who need it the most
- Similar programs have been successfully implemented in cities around the country

Mobile solution

B3: Create a mobile solution to plan and pay for trips in one place including:

- Easy trip planning
- Multi-modal options
- Seamless payment
- Real-time information
- Customized user experience

Lowering the cost of using transit has the potential to increase ridership and reduce single-occupancy vehicle trips

Recommendation: Make it easier to pay bus fares



Bus Passes & Clear Fares

B4: Develop new regional passes that work across all providers, and make bus fares clear and understandable

- Bus passes are currently available for purchase with specific providers
- Metro's Unlimited passes allow travel on Metrorail and Metrobus but do not cover bus fares on other systems in the region
- A 2002 study in New York found that 46% of regular MTA MetroCard users take trips because of the free transfers that they would not have otherwise taken
- Varied fare policy across bus providers can be difficult for riders to understand and remember

"Riding the bus should be simple and easy. Simple fare structure. Simple apps. Simple policies." – public comment



Transit Benefits

B5: Incentivize more employers to offer transit benefits

- Employer-based transit incentive programs are unevenly supported in the region, and employers with significant numbers of bus riders do not offer transit benefits
- DC has a mandatory employer transit benefit program
- IRS provides a tax credit for employer transit benefits
- MD gives tax credit to employers who provide transit benefits

Recommendation 3C: Make it safer and more pleasant to ride the bus



C1: Make bus stops and shelters safe, comfortable, accessible, and technologyenabled

Align existing guidelines for bus stop amenities / ADA access and establish process for improvement

WMATA Survey: Top 10 most important individual amenities

1. Real-time information

- 2. Schedule and route information
- 3. Lighting
- 4. Crosswalks
- 5. Connected sidewalks
- 6. Trash cans
- 7. Paved area
- 8. Bench
- 9. Security camera
- 10. Removal of items blocking access

Safe Buses

C2: Advance technology and programs that improve the safety of everyone on board by partnering with riders, bus operators, and unions

Assaults against drivers increased 31% in 2017. – Washington Post



C3: Empower front-line staff to provide great customer service

- Providers reorient towards a customer oriented culture
- Providers empower front line staff through internal programs that promote continuous customer service improvements

"Some riders are afraid to report issues because afraid of physical confrontations or because the issue will cause delays in arrival times." – public comment



C4: Ensure that all buses meet the highest standards of comfort and cleanliness

> "The level of cleanliness of the buses is also worrying, some of the seats are disgusting." – public comment

43

Recommendation 3D: Pursue **innovation** and bus improvement



New Technology

D1: Advance new vehicle technologies to improve bus' environmental footprint and efficiency

- Prepare for electric vehicles (EV)
- Continue autonomous vehicle (AV) conversations
 Potential to reduce maintenance and operations costs



Continuous Improvement

D2: Establish a Regional Mobility Innovation Lab to systematically share knowledge and accelerate improvements such as service provision, customer experience, and bus operator and passenger safety.

- Forum for sharing information and leveraging the work of existing innovation labs and think-tanks
- Pilot projects and funding to test new technologies and innovation

Innovation Lab can wear many different hats



- Incubator · Generates ne
 - Generates new ideas with help of iterative design process and fast testing
 - Forms new interdisciplinary teams for each new topic consisting of designers, researchers, developers
 - Scales existing ideas in different stages of development from inside the organization
 - · Gives access to resources, especially relevant experts





Think tank





Knowledge · Broker

Accelerator

- Pools knowledge and translates it for the relevant context
- Creates visibility for new ideas and helps to establish them across the region
- Evaluates and measures the impact of its projects
- Sets up system for performance measurement through Key Performance Indicators
- Establishes a network between all regional stakeholders
- Offers public events and workshops in which participants can exchange best practices
- Publishes major findings from projects and makes them available to the public
- Provides information to the public on the work inside the lab

www.BusTransformationProject.com



Recommendation 4

Empower a publicly appointed Task Force to transform bus and lead the implementation of a truly integrated regional system.

Critical issues with the bus system today

- Previous studies that have tried to implement similar recommendations have had varying success, largely a result of the disjointed governance structure and multiple transit providers in the region
- Mobility needs to transcend jurisdictional boundaries
- Existing regional entities lack the mandate, will, and authority to prioritize bus across the region
- Without strong oversight by officials who prioritize bus, the public will not see the full potential of the regional investment in bus and continue to be underserved
- Buses carry almost as many trips as Metrorail, yet the bus system is rarely discussed by local and regional decision makers. As a result, buses are chronically overlooked, underfunded, and lack sufficient support to provide a high level of service for riders
- Without one entity that can quickly command the attention, funding, resources, and coordination necessary to improve bus across the region, service is at risk for stagnating and remaining at the status quo

Public Comments: Leadership for Transformation

There is broad public support for:

- A more unified system that doesn't require the customer to understand the systems of nine different providers
- Service that is accountable to current and future bus riders
- An effort driven by local knowledge and cooperation
- Market-based solutions; not driven by regulations and penalties
- Holding leaders accountable for improving bus with transparent standards and easy-to-digest scorecards

"Performance management and accountability are key to long-term, sustainable success."

> "Holding transportation and transit agencies accountable for prioritizing bus... Create interjurisdictional entity with teeth"

> > "Senior elected
> > officials must be on
> > board and drive this"

"Find a way to make sure the WMATA Board spends a reasonable amount of time on bus!"



Empower a publicly appointed Task Force to transform bus and lead the implementation of a truly integrated regional system.

Convene a Task Force to **oversee implementation** of the Strategy and **provide long-term leadership** for the regional bus system with membership as follows:

- The Governors of Virginia and Maryland and the Mayor of the District of Columbia each nominate one person (three members total)
- The six principal members from the District of Columbia, Maryland, and Virginia on the WMATA Board collectively nominate one person (one member total)
- Bus Transformation Executive Steering Committee nominates three people (three members total)
- The Task Force itself may nominate up to two additional people (up to two members total)
- B Facilitate an independently published annual progress report on Bus Transformation Strategy implementation and a bus performance scorecard to track the level of service delivered to customers.
 - **Develop a platform for rider feedback**, administered by the Task Force, and an ongoing mechanism for incorporating feedback into regular revisions of the Strategy recommendations.





These recommendations will result in:

- A **unified bus system** that is **customer-responsive**
- Customer representation for strong customer accountability
- Integrated decision making and efficient use of public resources
- Better coordination of operations and facilities, services and guidelines

Recommendation 4A: Convene a **Task Force to oversee implementation** of the Strategy and provide long-term leadership for the regional bus system



Vision: Task Force has authority to promote, oversee, direct, and manage bus:

- Acts as the unified voice of bus in the region and a platform for excellence
- Drives changes across jurisdictions and the region as a whole
- Reflects and amplifies the voice of current and future riders
- Serves the region with accountable staff who are committed to the effort

A regionally-integrated bus system will take leadership, cooperation, and changes to existing local, regional, and state policies. The cities, counties, public transit agencies, regional authorities, business leaders, advocacy groups and elected representatives of this region must work together to prioritize the public's interest. Recommendation 4A: Convene a **Task Force to oversee implementation** of the Strategy and provide long-term leadership for the regional bus system

Impact: Task Force "owns" the Strategy to ensure responsible agencies and individuals implement the recommendations, such as:



- Establish regional standards across bus systems to provide consistent bus service
- Develop a regional mass transit plan that aligns resources, routes, and service



- Adopt regional bus priority guidelines that makes sure bus gets people where they need to go, quickly and efficiently
- Support and coordinate with regional congestion mitigation efforts



• Enhance and improve the customer experience through providing accurate and real-time information, making it easier to pay, making it safer and more pleasant, and working to continuously improve and innovate

Recommendation 4A: Convene a **Task Force to oversee implementation** of the Strategy and provide long-term leadership for the regional bus system

Structure and capacity of the Task Force within the existing regulatory environment:

Task Force decision making authority:

- Makes decisions on behalf of the organizations represented, with purview related to roads, service, funding, and operations
- Acts independently to engage private and non-profit sectors, and serve as an advocate on behalf of customers

Representation and accountability:

- The Governors of Virginia and Maryland and the Mayor of the District of Columbia each nominate one person (three members total)
- The six principal members from the District of Columbia, Virginia, and Maryland on the WMATA Board collectively nominate one person (one member total)
- Bus Transformation Executive Steering Committee nominates three people, with perspectives including business leadership, labor organizations, and community advocacy groups (three members total)
- The Task Force itself may nominate up to two additional people to ensure a balance of experience and perspectives (up to two members total)

Work plan to establish the framework for systematic implementation:

Initial steps for setting up Task Force:

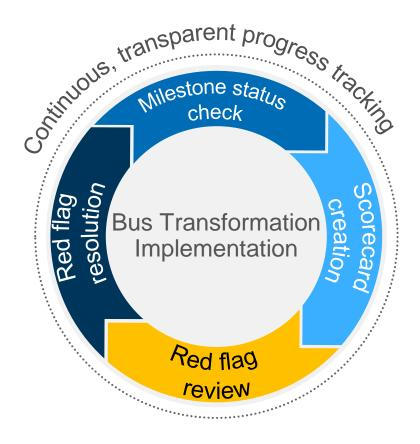
- Setting Task Force vision, mission, and goals
- Potential regional and state agreements
- Potential funding and staffing requirements
- Potential sources for dedicated bus funding

Functional location:

Task Force staff and resources are situated within the region's existing agencies, departments and organizations – likely at MWCOG

Recommendation 4B:

Facilitate an independently published **annual progress report** on Bus Transformation Strategy implementation and a bus **performance scorecard** to track the level of service delivered to customers.



Milestone status check

Independent organization gathers information on latest status of upcoming Project milestones and performance metrics to track

Scorecard creation

Organization creates and publishes scorecard highlighting Project milestones that are on-track ("green"), progressing but facing obstacle(s) ("yellow"), and behind schedule ("red")

Red flag review

Regional coalition reviews scorecard to identify areas for intervention and next steps to resolve any roadblocks

Red flag resolution

Key leads for each "red" or "yellow" milestone implement recovery plans, engaging relevant stakeholders as needed

52

Recommendation 4B: Example — Annual report benefits and project scorecard

Benefits associated with publishing annual progress reports include:

Ensures accountability

- Enables public to understand how much progress is being made on each recommendation
- Tracks true regional progress on strategy
- Tracks Task Force effectiveness at managing transformation of bus system

Provides insight into lagging milestones

- Facilitates diagnosis of major roadblocks and risks
- Supports identification of mitigation tactics to keep Strategy execution on-track

Enables prioritization of key actions

 Supports efforts to continuously turn high-level recommendations into concrete, prioritized actions

Enhances visibility into regional bus performance

 Provides insight into how regional bus is performing on key success metrics (today, bus performance metrics are typically shared at local level only)

Sample: Key elements of Project scorecard to be shared with the public

Strategy point	Recommendation	Completion	Key leads	Status	Note
Align bus service to demand	Develop regional service guidelines	[Date]	[Name]	Complete	
Prioritize bus on roadways	Obtain commitment from elected officials to prioritize bus on roadways			On-track	
	Align on bus priority guidelines			Progressing but facing obstacles	
Create a system people want to ride	Develop route- naming proposal for the region			Behind schedule	
	Regio	nal bus perf	ormance		
Ridership change: On-time performance:		Customer satisfaction: Financials:			
	Looking	Ahead: Risks	s & Mitigatio	on	

Recommendation 4B: Example — Annual report benefits and performance metrics

Benefits associated with publishing annual scorecards include:

Ensures reliability

- Tracks on-time performance by bus line
- Can be refreshed daily and analyzed for trends

Provides insight into ridership trends

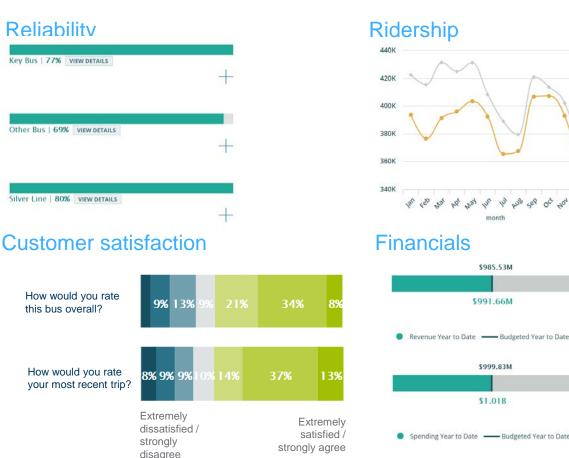
- Month-to-month bus ridership
- Can be refreshed monthly and analyzed for trends

Makes finances transparent

- Tracks budget vs. actual financials
- Can be refreshed monthly and analyzed for trends

Insight on customer satisfaction

- Provides customer ratings on performance metrics
- Can be refreshed monthly and analyzed for ٠ trends



Sample scorecard metrics



54

www.BusTransformationProject.com

Recommendation 4C:

Develop a platform for **rider feedback**, administered by the Task Force, and an ongoing mechanism for incorporating feedback into regular revisions of the Strategy recommendations.



Advocacy and Public Influence

- Provide a stronger voice for the public and push forward the agenda for bus
- Task Force is accountable to public feedback, which is integrated into the recommendations as they move forward
- Information is shared among the network of regional stakeholder organizations whose decisions affect bus
- The new platform for feedback complements but does not preclude project-level public engagement

"Riders want a stronger voice in improving and shaping their bus system"

– public comment

"The best way to measure accountability is to ask customers as well as the drivers who also have the best information and knowledge as to whether a service is working or not"

– public comment

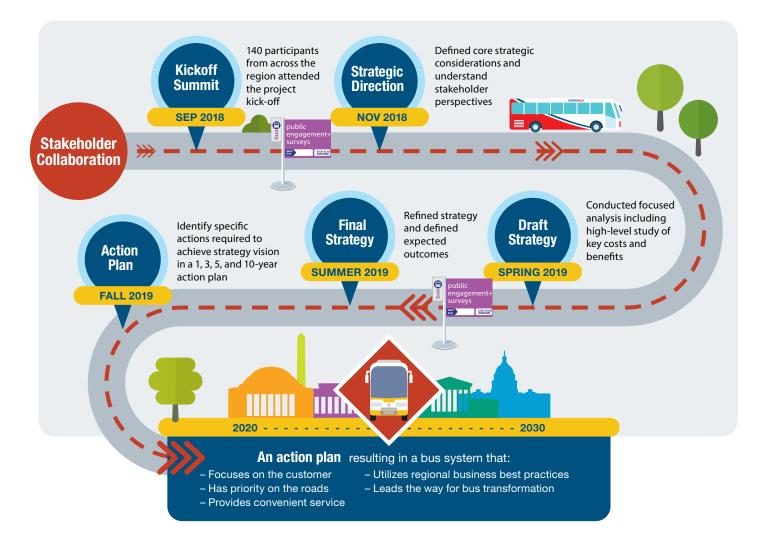


Next Steps Implementing the Recommendations

Strategy to Action

The Bus Transformation Project is designed to maximize the value of the region's bus system and support a strong and growing future.

The Action Plan will factor in the existing work of operators and jurisdictions, quick wins for gaining momentum, and the best sequence for implementing the recommendations.



57

Bus Operating Agencies
 Roadway Owner Agencies
 WMATA
 Task Force
 Independent Organizations

Summary of Recommendations

Anticipating action steps for implementation, the recommendations relate to a range of "owner" organizations

Recommendation #1 Provide frequent and convenient bus service that connects communities and promotes housing	Principal Owner	Recommendation # Give buses priority or quickly and reliably.
affordability, regional equity, and economic growth. 1A. Establish regional standards across bus systems to provide consistent bus service, tailored by location and time of day.	2	2A. Obtain commitme agencies (including ro consistent guidelines, spending, and expedi
1B. Collect and share standardized bus operations and performance data across agencies to improve transparency and better plan bus service.		of bus priority. 2B. Implement enforce bus priority and result
1C. Collaboratively restructure the region's bus network to create the most efficient and customer-focused bus system.	2	2C. Establish a capita supports accelerated projects, including BR
1D. Cooperatively assess Metrobus' current service definitions and funding allocation formula using the WMATA Board's Authority.	M	2D. Support regional bolster bus priority an efficiently.
1E. Leverage existing efforts by transit providers to operate flexible on-demand services to supplement the fixed route network where and when warranted.		

_ _ _ _ _ _ _ _

1____1

Recommendation #2 Give buses priority on roadways to move people quickly and reliably.	Principal Owner
2A. Obtain commitments from state and local agencies (including roadway owners) to adopt consistent guidelines, bolster jurisdictional capital spending, and expedite coordinated implementation of bus priority.	*
2B. Implement enforcement policies that establish bus priority and result in reliable and fast service.	∦ };
2C. Establish a capital program at WMATA that supports accelerated implementation of bus priority projects, including BRT.	<u>M</u>
2D. Support regional congestion mitigation efforts that bolster bus priority and move more people more efficiently.	狼

58

Bus Operating Agencies 影 Roadway Owner Agencies M WMATA Task Force Independent Organizations

Summary of Recommendations

Anticipating action steps for implementation, the recommendations relate to a range of "owner" organizations

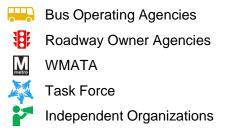
Recommendation #3 Create an excellent customer experience to retain and increase	Principal Owner		Principal Owner
ridership.		C. Make it safer and more pleasant to ride the bus.	
A. Equip riders with high-quality, accurate, and easily accessible information to plan a trip.		C1: Make bus stops and shelters safe, comfortable, accessible, and technology-enabled	氇
A1: Ensure that accurate, real-time service information for all providers is available in one place		C2: Advance technology and programs that improve the safety of everyone on board by partnering with riders, bus operators,	
A2: Make bus service easy to understand with legible maps		and unions	
and customer-friendly route names across providers		C3: Empower front-line staff to provide exceptional customer	
A3: Expand marketing efforts to enhance visibility of bus options and benefits		service	
		C4: Ensure that all buses meet the highest standards of comfort and cleanliness	
B. Make paying bus fares easier.			
B1: Provide free transfers between bus and rail	M	D. Pursue innovation and bus improvement.	
B2: Provide reduced fare options for low-income riders		D1: Advance new vehicle technologies to improve bus'	
B3: Create a mobile solution to plan and pay for trips in one place	M	environmental footprint and efficiency, such as electric buses and automation	
B4: Develop new regional passes that work across all providers, and make bus fares clear and understandable		D2: Establish a Regional Mobility Innovation Lab to systematically share knowledge and accelerate improvements such as service provision, customer experience, and bus	X
B5: Incentivize more employers to offer transit benefits	₩	operator and passenger safety	

_ _ _ _ _ _ _ _

www.BusTransformationProject.com

Summary of Recommendations Anticipating action steps for implementation, the recommendations relate to a range of "owner" organizations

Recommendation #4 Empower a publicly appointed Task Force to transform bus and lead the implementation of a truly integrated regional system.	Principal Owner	
4A. Convene a Task Force to oversee implementation of the Strategy and provide long-term leadership for the regional bus system with membership as follows:	A	
 The Governors of Virginia and Maryland and the Mayor of the District of Columbia each nominate one person (three members total) 	鴉	
 The six principal members from the District of Columbia, Maryland, and Virginia on the WMATA Board collectively nominate one person (one member total) 		
Bus Transformation Executive Steering Committee nominates three people (three members total)	2	
The Task Force itself may nominate up to two additional people (up to two members total)		
4B. Facilitate an independently published annual progress report on Bus Transformation Strategy implementation and a bus performance scorecard to track the level of service delivered to customers		
4C. Develop a platform for rider feedback, administered by the Task Force, and an ongoing mechanism for incorporating feedback into regular revisions of the Strategy recommendations	×	



Project Participants

Executive Steering Committee

Rob Puentes, Chair Rosie Allen-Herring David Alpert Chuck Bean Bob Buchanan Jim Dvke Nat Gandhi Kim Horn Jack McDougle Sandy Modell Neil Pedersen Jack Potter David Richardson Deborah Ratner Salzberg Stewart Schwartz Anne Stubbs Beverley Swaim-Staley Ed Wytkind

WMATA Leadership Team

Paul Wiedefeld, General Manager and Chief Executive Officer Joseph Leader, Executive Vice President and Chief Operating Officer Robert Potks, Senior Vice President, Bus Services Andrea Burnside, Vice President, Operating Budget, Performance, and Planning Jim Hughes, Managing Director, Intermodal Strategic Planning Barbara Richardson, Executive Vice President and Chief of External Affairs Lynn Bowersox, Senior Vice President, Customer Service, Communications, and Marketing Regina Sullivan, Vice President, Government Relations Dennis Anosike, Executive Vice President and Chief Financial Officer Tom Webster, Executive Vice President, Capital Planning and Program Management Shyam Kannan, Vice President, Planning Allison Davis, Director, Planning Julie Hershorn, Assistant Director, Bus Service Planning and Scheduling

Technical Team

Ray Alfred, WMATA Martin Barna, Alexandria - DASH Jewel Bell, WMATA Jamie Carrington, WMATA Allison Davis, WMATA Clinton Edwards, Virginia Department of Rail and Public Transit (DRPT) Gary Erenrich, Montgomery County Michael Felschow, Fairfax Connector Lawrence Flint, WMATA Anthony Foster, Prince George's County - TheBus Dan Goldfarb, NVTC Scott Gross, Loudoun County Derek Gunn, Maryland State Highway Administration Jim Hamre, WMATA Matt Hardison, WMATA Julie Hershorn, WMATA Al Himes, WMATA Jordan Holt, WMATA Peter Cafiero, WMATA Jim Hughes, WMATA William Jones, Arlington - ART Shyam Kannan, WMATA Melissa Kim, WMATA Carla Longshore, DDOT

Strategy Advisory Panel

Marcel Acosta, National Capital Planning Commission David Anspacher, Maryland-National Capital Park and Planning Commission - Montgomery Monica Backmon, Northern Virginia Transportation Authority Josh Baker, Alexandria - DASH Jeff Bennett, DDOT - Circulator Tom Biesiadny, Fairfax County Department of Transportation Michael Blackwell, Northern Virginia Community College Mercia Bowser, Disability Community Outreach Collaborative Zachary Chissell, Maryland Transit Administration Daehyeon Choi, Korean Community Service Center of Greater Washington Maria Ciarocchi, Alexandria Chamber of Commerce Christopher Conklin, Montgomery County Department of Transportation Candace Cunningham, Restaurant Opportunities Center Ronnie Dampier, Office of the City Administrator Bob Duffy, Arlington Department of Community Planning, Housing, and Development Dan Emerine, District Department of Transportation Sophia Fisher, Fairfax Department of Planning and Zoning Clavton Medford, Northern Virginia Chamber of Commerce Rudy Gardner, Local 922 Gigi Godwin, Montgomery County Chamber of Commerce Laurel Hammig, National Park Service - National Capital Region Dan Hibbert, Montgomery County Department of Transportation - RideOn Jennifer DeBruhl, Virginia Department of Rail and Public Transit (DRPT) Jennifer Hosey, Action Committee for Transit Raymond Jackson, Local 689 Aly Kaba, DC Office on African Affairs Steve Kaffen, WMATA Accessibility Advisory Committee (DC) Monika Kerdeman, Transportation Planning Board Citizens Advisory Committee (MD) Elizabeth Kiker, House of Ruth Yon Lambert, City of Alexandria Dennis Leach, Arlington County

Phil McLaughlin, Montgomery County - RideOn Dave Michels, WMATA Heidi Mitter, VDOT - NOVA Mark Phillips, WMATA Delores Proctor, WMATA Eric Randall, Transportation Planning Board Gail Ribas, WMATA Chloe Ritter, City of Fairfax - CUE Tim Roseboom, Arlington County Wendy Sanford, City of Fairfax Lisa Schoolev, WMATA Charlie Scott, WMATA Al Short, WMATA Dan Smith, WMATA Sam Stepney, WMATA Raka Choudhury, DDOT Steve Strauss, DDOT Catherine Vanderwaart, WMATA Marcus Washington, WMATA Thomas Webb, WMATA Pat Pscherer, Washington Suburban Transit Commission Christine Wells, Washington Suburban Transit Commission Todd Wigglesworth, Fairfax County Christopher Ziemann, City of Alexandria

Justin Lini, Transportation Planning Board Citizens Advisory Committee (DC) Jana Lynott, AARP Nechama Masliansky, So Others Might Eat Kate Mattice, Northern Virginia Transportation Commission Joe McAndrew, Greater Washington Partnership Emeka Moneme, Federal City Council Maura Brophy, Federal City Council Heather Murphy, Maryland Department of Transportation Penny Newquist, Loudoun County Vincent Orange, District Chamber of Commerce Mark Pace, Montgomery College Jeff Parnes, Transportation Planning Board Citizens Advisory Committee (VA) Scott Pedowitz, Arlington Chamber of Commerce Dwayne Pelfrey, Fairfax County Department of Transportation - Connector Phil Posner, WMATA Accessibility Advisory Committee (VA) Pat Pscherer, Maryland Department of Transportation - Suburban MD Doris Ray, Transportation Planning Board Access for All Committee Chloe Ritter, City of Fairfax - CUE Lynn Rivers, Arlington Transit Caitlin Rogger, Greater Greater Washington Lisa Rother, Urban Land Institute (ULI Washington) Wendy Sanford, City of Fairfax Kanti Srikanth, Transportation Planning Board Yesim Taylor, DC Policy Center John Townsend, American Automobile Association Andrew Trueblood, DC Office of Planning Deb Wake, League of Women Voters, National Capital D'Andrea Walker, Prince George's County Wil White, Riders Advisory Council Yemisrach Wolde, DC Language Access Coalition

61